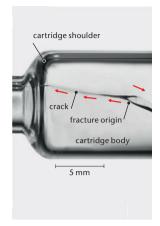
Mechanical Stability Tests

Basis for weak point analyses of production lines or container design



Fracture surface of a cracked cartridge revealing macroscopic fracture patterns



Fracture surface of a broken syringe revealing microscopic fracture markings

y (mm) 0

10

20

30

40



Dye penetration testing concerning glass container integrity

350 400

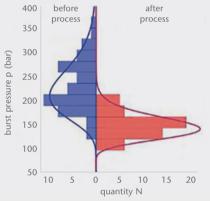
500 µm

before process

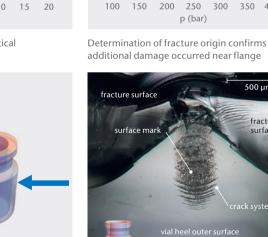
after process

Breakage Analysis – Fractography

- Broken samples and cracks tell stories and leave behind clues. By applying optical and scanning electron microscopy, the fracture origin and propagation of glass breakage can be determined.
- Clear evidence for the root cause can be drawn and the applied force leading to failure can be determined.
- The glass container integrity can be additionally assessed by dye penetration testing.








Visualizing the mechanisms associated with glass to glass contact events

fracture surface



Photograph of a typical fracture origin caused by a contact with a blunt object

SCHOTT AG Hattenbergstraße 10 55122 Mainz Germany Phone: +49 (0)6131/66-7339 Fax: +49 (0)3641/2888-9125 pharma.services@schott.com

www.schott.com/pharmaceutical_systems

Strength Testing

- Strength testing allows the prediction of fracture probabilities of glass containers.
- Samples from different process steps (purpose: process mapping), different lots or different manufacturers can be compared and evaluated.
- Burst pressure testing reveals the weakest spot of a container, while specific tests target critical areas like the flange or cone.



carbon neutral

natureOffice.com | DE 077-022910 print production

Training Course for Fractography and Strength

• Two day on-site course focusing on glass production, testing, glass properties, fracture mechanics and statistics, strength testing and Weibull distributions, fracture patterns, fracture surface markings, sample preparation, imaging techniques, and detailed hands-on learning.

